



Direct Diode Laser (DDL) is laser oscillators designed to condense light beams emitted from the LD stack module and directly irradiate them onto a target object. Compared to solid-state lasers and CO₂ lasers, Direct Diode Laser are very compact and feature low power consumption.

Features

High-grade processing
 Ease of operation
 Low power consumption
 High efficiency
 Idle-free operation
 Compact size and light weight

Applications

Metal processing Welding, tailored blanks, brazing, hardening, etc. Heat treatment Marking, etc.

HAMAMATSU PHOTONICS K.K.

Direct Diode Laser

Direct diode laser (DDL) L11585-02/-04



The L11585-02 and L11585-04 are Direct Diode Laser (DDL) that condense light beams emitted from the internal LD stack module and directly irradiate them onto a target object. Compared to solid-state lasers and CO2 lasers, these DDL do not require complicated light-transmission optical systems and feature compact dimensions and low power consumption. Their condensed light spot is rectangular and has an energy density optimized for laser processing-machining applications for high-grade laser processing with less spatter. Applications include laser welding, hardening, brazing, and heat treatment.

Cooling water flow rate: Approx 201 /min. Cooling water temperature (at inlat of DDI): 20.0 %C + 0.5 %C

General specifications

Parameter	Value	
Operation mode	CW	_
Lens	f = 100	mm
Humidity inside DDL	30	%
Operating temperature *1	+5 to +40	°C
Storage temperature *1*2*3 (Recommendation)	0 to +50 (+5 to +35)	°C
Dimensions (W \times H \times D) ^{*4}	Approx. $165 \times 160 \times 414$ (not including projecting parts)	mm

*1 No condensation

*2 Drain the water from DDL if there is a risk of freezing.

*3 Storage temperature is the temperature range for storing or transporting a DDL after installing it into equipment. Values in parentheses indicate the recommended temperature range for storing a DDL before installing it into equipment.

*4 Dimensions and weight may change depending on the attached options.

Recommended operating conditions

Parameter		Value	
Cooling water conditions Conductivity		1.0	µS/cm
(at cooling water inlet)	Temperature	+20	°C
Dry air conditions *1	Flow rate	1.5	L/min
Dry air conditions	Temperature	+25	°C

*1 When using compressed air containing oil mist (oil mist concentration of 30 mg/m3 [ANR] or more), a prefilter must be used to remove the oil content. If moisture might possibly contaminate the supply piping, a water separator must be used to remove water droplets.

Constantly inject dry air into the DDL, regardless of whether it is operated or not (stored) except during shipping.

Specifications

●L11585-02

•L11585-02 Cooling water flow rate: Approx. 10 L/min, Cooling water temperature (at inlet of DDL): 20.0				0 °C ± 0.5 °C
Parameter		Conditions	Typical value	Unit
Operating current	Operating current		80	А
Operating voltage			46	V
Peak emission wevelength	Peak emission wevelength		940	nm
Beam focus diameter *1 Vertical direction *2		Radiant power: 2.0 kW	0.35	mm
(FWHM) Horizontal direction *2			1.25	mm
Working distance (design value from housing tip)			87.0	mm
Weight (excluding cooling water)			12	kg

AL 11585-0/

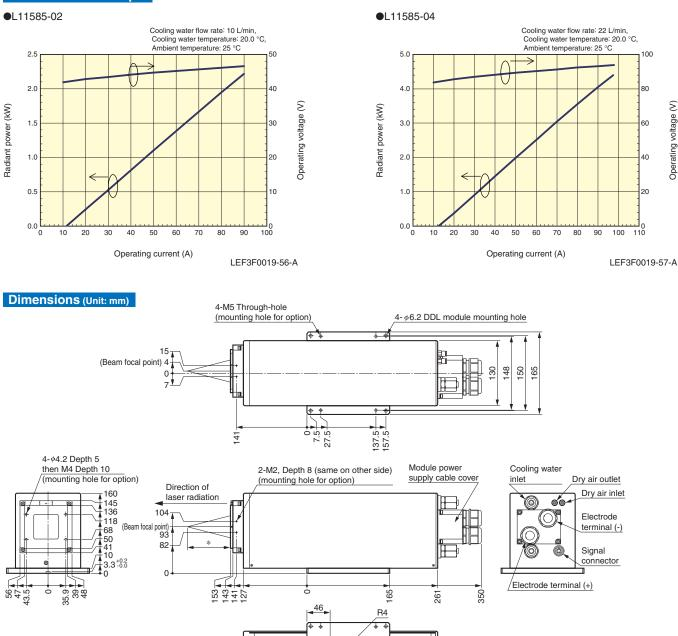
C11505-04		Cooling water flow rate	 Approx. 22 L/min, Cooling water temperature (at inlet of DDL)- 20. 	$0 \ ^{\circ}\text{C} \pm 0.5 \ ^{\circ}\text{C}$
Parameter		Conditions	Typical value	Unit
Operating current			88	А
Operating voltage			94	V
Peak emission wevelength			940	nm
Beam focus diameter *1 Vertical direction *2		Radiant power: 4.0 kW	0.35	mm
(FWHM) Horizontal direction *2			1.25	mm
Working distance (design value from housing tip)			87.0	mm
Weight (excluding cooling water)			13	ka

*1 Beam profile area is within ±15 % of typical value (0.35 mm x 1.25 mm = 0.44 mm²).

*2 Directions are relative to bottom of housing. The short axis of the condensed light spot is perpendicular to the bottom of housing. (See the schematic view of main laser beam and guide beam (not visible) directions.)

The condensed light spot size can be changed by replacing the condenser lens and condenser lens unit at the DDL tip.

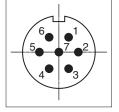
Characteristic example



LEF3F0002-01-A

Signal connector pinout

Pin No.	I/O	Name
1	Input	Sensor power (+)
2	Input	Sensor power (-)
3	Output	Humidity sensor
4	Output	Water leakage sensor signal
5	Output	Water leakage sensor
5		Level 1
6	6 Output	Water leakage sensor
0		Level 2
7		FG

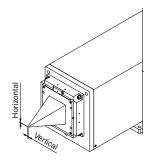


Beam focus pattern (Example: 2 kW radiant power)



LEF3F0019-53-A

Schematic view of main laser beam and guide beam (not visible) directions



LEF3F0019-55-A

100

80

60

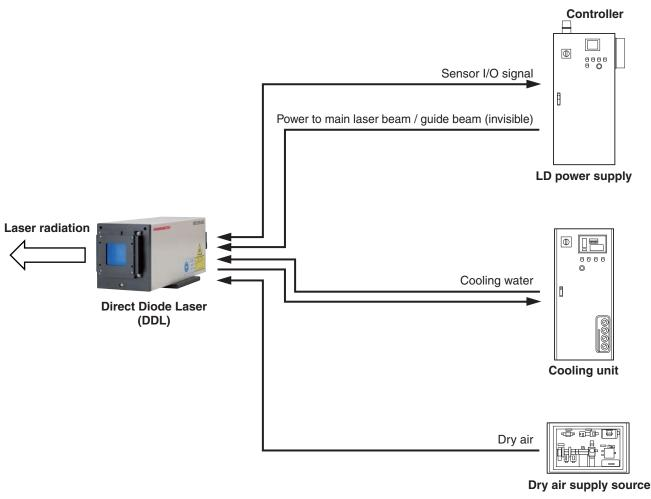
40

20

0 لبب 110

Operating voltage (V)

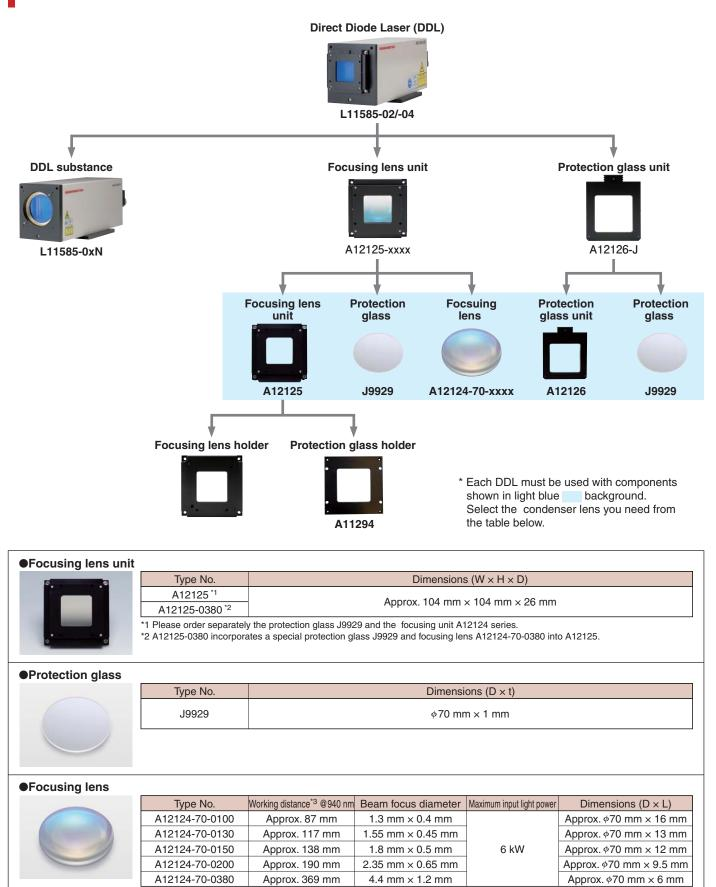




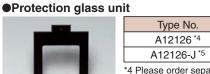
LEF3F0019-58-A

* Install an interlock function that cuts off power to the DDL if cooling water supply to DDL stops or falls below the specified flow rate. * Please make contact with Hamamatsu salses office about recommended LD power supplies and recommended cooling unit .

Introduction for Direct Diode Laser (DDL)



*3 When mounted in L11585 series



Type No.	Dimensions ($W \times H \times D$)			
A12126 *4	Approx 70 mm x 99 mm x 4 mm			
A12126-J *5	Approx. 72 mm × 88 mm × 4 mm			
*4 Please order separately the protection glass J9929. *5 A12126-J incorporates a special protection glass J9929 in A12126.				

5

Technology Review

Reference information

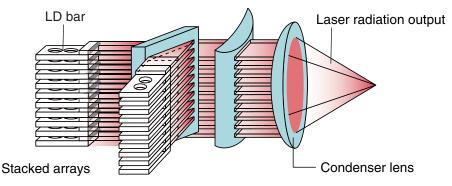
Semiconductor laser for machining or processing

Direct Diode Laser (DDL) is one of laser oscillators that condense the laser beams emitted from an Laser Diode(called LD) stack module comprised of semiconductor laser arrays by using a prism and lenses, and produce a high-density light spot optimized for laser beam machining or processing. Laser beams from the LD stack module are concentrated by optical synthesis through a stripe mirror and edge filter or through polarization and wavelength combination, and are shaped by multiple lenses into beam patterns ideal for laser beam machining or processing.

Besides DDL there are laser oscillators using semiconductor lasers such as a fiber-output LD bar module (called FOLD). The FOLD module offers the advantage of minimal beam variations between individual units since the laser beams emitted from the semiconductor laser arrays are guided into an optical fiber. However, compared to DDL, the light concersion efficiency (output power versus input power) is low, due to coupling loss and transmission loss that occur when the laser beams enter and transmit through the optical fiber.

Although DDL uses a simple optical system to utilize light with high efficiency, the condensed light spot is likely to vary between individual units. To cope with this problem, Hamamatsu also provides the A14132 series irradiation unit (beam homogenizer) specifically designed for DDL to minimize beam variations between individual units while still utilizing laser light with the high efficiency needed for laser beam machining or processing.

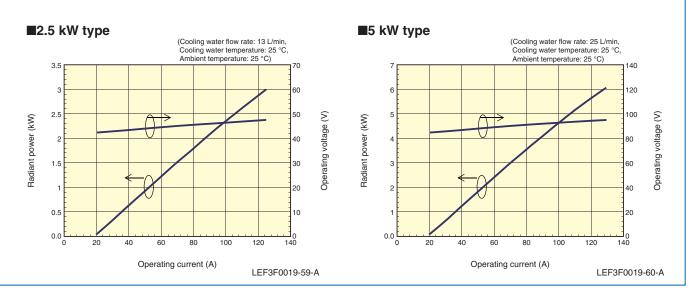
Structure of DDL



Reference information

High output power technology

We are developing a higher output type of L11585 series Direct Diode Laser (DDL).



Irradiation unit (beam shaping type)

Irradiation unit (beam shaping type) A14132-BD



When mounted onto a Hamamatsu Direct Diode Laser (DDL) L11585 series, the Irradiation unit (beam shaping type) a uniform beam pattern ideal for laser quenching and thermal treatment. The A14132 includes an aspect ratio conversion unit and laser focusing unit which can be selected to change the different aspect ratios to adjust the laser irradiation area. A thermometer can be attached by installing an optional coaxial unit, allowing coaxial measurement of the processing point temperature. A coaxial camera and visible pointer can also be added.

Specifications

Parameter	L11585-02	L11585-04	Unit
Maximum light radiant output power	1.8	2.5	kW
Radiant light output power (Typ.)	1.6	2.0	kW
Dimensions (W \times H \times D)	Approx. $116 \times 116 \times 292$ (excluding protuberance)		mm
Beam spot size	5 × 10		mm
Weight	Approx. 3		kg
Oscillation mode	CW		—

* When attached applicable products.

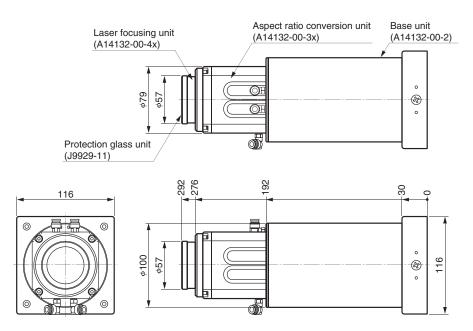
* The working distance and condensed beam size can be changed as needed by replacing the aspect ratio converter unit and condenser lens unit.

Cooling water conditions

Parameter	Value	
Conductivity	1.0	µS/cm
Temperature	+15 to +30	°C
Flow rate	1.0	
Adapt cooling water hose *1	Outer diameter Approx. Ø6	mm
Adapt cooling water nose	Inner diameter Approx.	mm

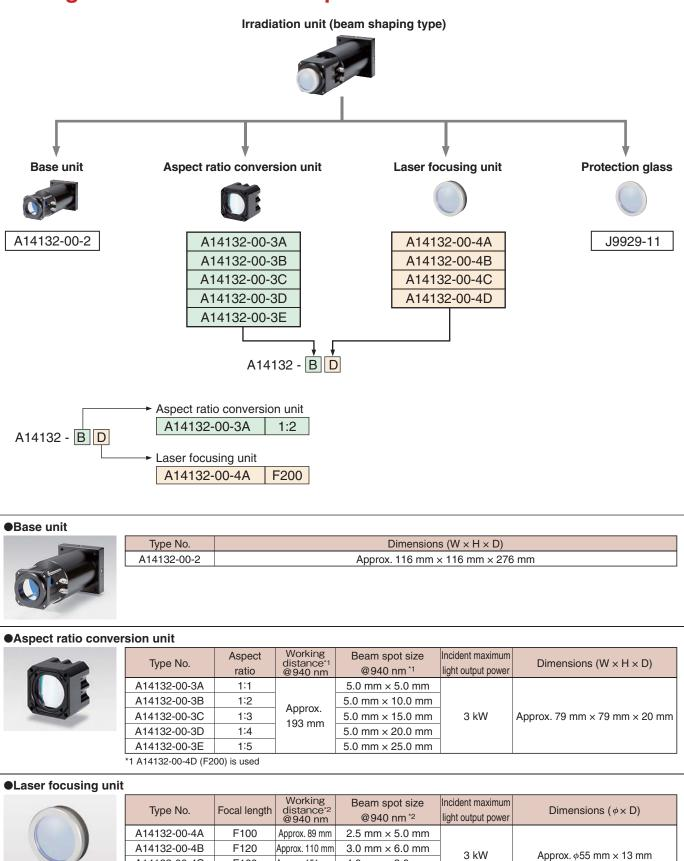
*1 Besides deionized water and pure water, tap water can be used.

Dimensional (unit: mm)



* Tolerance is by JIS B 0405-m (Intermediate) unless specified.

Irradiation unit (beam shaping type) A14132 series configuration selection examples



Protection glass		
	Type No.	
	.l9929-11 *3	

No holder

*2 A14132-00-3B (1:2) is used

A14132-00-4C

A14132-00-4D

With holder

F160

F200

Approx. 151 mm

Approx. 193 mm

4.0 mm × 8.0 mm

5.0 mm × 10.0 mm

Type No.	Dimensions ($\phi \times t$)
J9929-11 *3	ϕ 57 mm × 6.5 mm
J9929-05	<i>ø</i> 50 mm × 1 mm
*3 With holder	

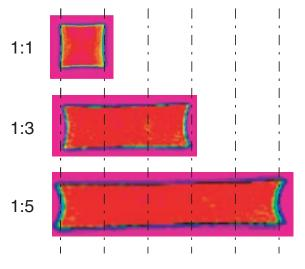
8

Irradiation unit (beam shaping type) A14132 series configuration selection examples

Beam size lineup by model number combination

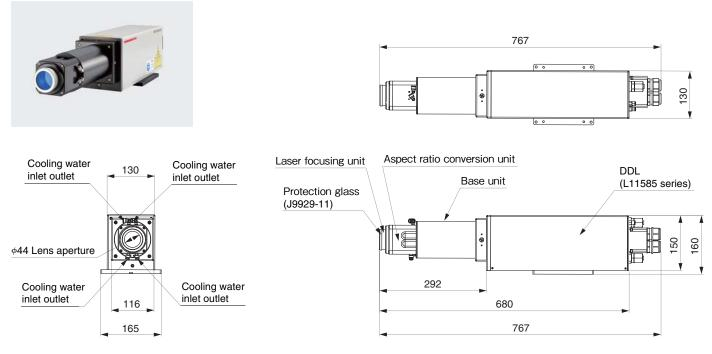
			Laser focusing unit			
Aspect ratio		А	В	С	D	
F100		F120	F160	F200		
	А	1:1	2.5 mm × 2.5 mm	3.0 mm × 3.0 mm	4.0 mm × 4.0 mm	5.0 mm × 5.0 mm
Aspect ratio	В	1:2	2.5 mm × 5.0 mm	3.0 mm × 6.0 mm	4.0 mm × 8.0 mm	5.0 mm × 10.0 mm
conversion	С	1:3	2.5 mm × 7.5 mm	3.0 mm × 9.0 mm	4.0 mm × 12.0 mm	5.0 mm × 15.0 mm
unit	D	1:4	2.5 mm × 10.0 mm	3.0 mm × 12.0 mm	4.0 mm × 16.0 mm	5.0 mm × 20.0 mm
	Е	1:5	2.5 mm × 12.5 mm	3.0 mm × 15.0 mm	4.0 mm × 20.0 mm	5.0 mm × 25.0 mm

Example of beam pattern 2D image



LEF3F0009-41-A





LEF3F0009-42-A

Example of customization

Reference information

Custom example of L11585 series

Hamamatsu provides custom optical systems specifically designed to attach to the L11585 series DDL. So please contact us if you have any inquiries about beam patterns, etc.

Irradiation unit



Example of mounting to DDL



Reference information

Custom example of beam shaping type DDL

Hamamatsu also offers custom DDL coupled to an A14132 series irradiation unit (beam homogenizer) and a coaxial unit that can be used for observation and temperature measurement of the laser beam machining point. So please contact us for any inquiries about custom made products.

Example of mounting to DDL



Related products

Applied products of semiconductor lasers



LD irradiation light source SPOLD[®] is a compact laser light source that combines a distilled water-cooled fiber-output laser diode module with its driver and controller circuit. It emits laser light with any desired beam diameter and profile by selecting the irradiation unit. Our product line-up also includes built-in process monitor types.

Be sure to read before using Direct Diode Lasers (DDL)

To ensure safe and efficient use of Direct Diode Lasers (DDL), thoroughly read the precautions and instructions for the product you purchased before attempting to use it.

Also carefully read the user's manual and precautions that come with the product and comply with those instructions and related laws and regulations.

Warning

Caution points regarding laser radiation exposure

When using a laser product, check the laser product class as defined by IEC 60825-1 and take appropriate safety measures. Also comply with the related laws and regulations applicable in each country.

Harmful substances

This product may contain substances harmful to the human body. These cause no problems during normal use. However, when disposing of these products, be sure to comply with the regulations enforced by the relevant local government.

Safety measures

When using this product, take appropriate measures including designing safety features to avoid potential risks that might occur during normal use. The user must evaluate and install a safe laser system that complies with the regulations and standards in each country and the precautions needed for using the product.

Safety precautions and instructions

- This product is classified as a Class 4 laser product according to the laser product classification defined by IEC 60825-1. The main laser beam emitted from this product is non-visible light that cannot be seen by the human eye. Avoid eye and skin exposure to direct or scattered beams. To use this product safely, always comply with the safety precautions given in IEC 60825-01.
- . We do not provide a guarantee of the system integrity and complete safety of this product. When this product is to be used in equipment or systems that might result in personal injury or death or damage to property if handled improperly, take appropriate measures including a design with ample safety features to avoid potential trouble that might occur during normal use.

Handling precautions

- Mechanical shocks and vibrations may cause deterioration of DDL characteristics. Handle carefully to avoid applying shocks and vibrations to the DDL. To ensure good positioning repeatability when installing the DDL, do not use a knock pin or punch tool, but instead use a method that does not apply mechanical impacts to the DDL.
- · To prevent damaging the DDL from light reflecting from the workpiece, be sure NOT to irradiate the beam perpendicular to the processed surface. (For detailed information, see the DDL instruction manual.)
- Dry air must be injected into the DDL during operation and during storage. After the DDL is delivered, start injecting dry air as quickly as possible. Failure to inject dry air into the DDL will cause a drop in performance characteristics. We recommend not even storing the DDL for a full day unless dry air is injected. If dry air cannot be injected into the DDL right away, we recommend storing it in a location where the temperature is maintained between +5 to +30 °C and at a relative humidity below 30 %.
- Failure to supply cooling water to the DDL will damage or destroy the internal LD module. Always supply cooling water during operation. Also be sure to use ion-exchanged water as the cooling water. We recommend exchanging the cooling water once every 6 months. Using poor quality water may destroy the LD in the DDL. (For detailed information, see the **DDL** instruction manual.)

Safety measures for laser products

This product is a Class 4 laser product According to laser safety standards IEC 60825-1 which obligate manufacturers to provide preventive safety measures, Hamamatsu laser products are classified to implement appropriate safety measures and display required labels. The user should also implement safety measures in compliance with applicable regulations in the relevant country



Explanatory label Warning labe

HAMAMATSU PHOTONICS K.K. www.hamamatsu.com

Laser Promotion Division, Business Promotion G.

1-8-3, Shinmiyakoda, Kita-ku, Hamamatsu City, Shizuoka, 431-2103, Japan, Telephone: (81)53-484-1301, Fax: (81)53-484-1302, E-mail: sales-laser@lpd.hpk.co.jp

U.S.A.: Hamanatsu Chororation: 360 Forbili Road, Bridgewater, 10 S.A.: Telephone: (1)908-231-1218 E-mail: usa@hamanatsu.com
 Germany: Hamanatsu Chororation: 360 Forbili Road, Bridgewater, 10 S.A.: Telephone: (1)908-231-1218 E-mail: usa@hamanatsu.com
 Germany: Hamamatsu Photonics Deutschland GmbH.: Arzbergerstr. 10, D-82211 Herrsching am Ammersee, Germany, Telephone: (49)8152-375-0, Fax: (49)8152-265-8 E-mail: info@hamamatsu.de
 France: Hamamatsu Photonics Deutschland GmbH.: Arzbergerstr. 10, D-82211 Herrsching am Ammersee, Germany, Telephone: (30) 169 53 71 00, Fax: (31) 69 53 71 10 E-mail: info@hamamatsu.de
 Torited Kingdom: Hamamatsu Photonics UK Limited: 2 Howard Court, 10 Tewin Road, Welwyn Garden City, Hertfordshire AL7 18W, UK, Telephone: (4)/1707-2948K, Fax: (43) 1707-3258777 E-mail: info@hamamatsu.co.uk
 North Europe: Hamamatsu Photonics Norden AB: Torshamnsgatan 35 16440 Kista, Sweden, Telephone: (46)8-509 031 00, Fax: (46)8-509 031 01 E-mail: info@hamamatsu.se
 Italy: Hamamatsu Photonics (Italia S.r.L.: Strada della Moia, 1 int. 6, 20020 Arese (Milano), Italy, Telephone: (46)8-509 031 00, Fax: (46)8-509 031 01 E-mail: info@hamamatsu.se
 Italy: Hamamatsu Photonics (Italia S.r.L.: Strada della Moia, 1 int. 6, 20020 Arese (Milano), Italy, Telephone: (46)8-509 031 00, Fax: (46)8-509 031 01 E-mail: info@hamamatsu.se
 Italy: Hamamatsu Photonics (Italia S.r.L.: Strada della Moia, 1 int. 6, 20020 Arese (Milano), Italy, Telephone: (46)8-509 031 00, Fax: (46)8-509 031 01 E-mail: info@hamamatsu.se
 Italy: Hamamatsu Photonics (China) Co., Ltd:: 28 Torshamamatsu.ag District, 100020 Beijing, P.R. China, Telephone: (86)10-6586-006, Fax: (86)3-659-0081 E-mail: info@hamamatsu.com.m.
 Cat. No. LDDL3003E03
 Taiwan: Hamamatsu Photonics Taiwan Co., Ltd:: 8F-3, No.158, Section 2, Gongdao 5th Road, East District, Hsinchu, 300, Taiwan R.O.C. Telephone: (886)3-659-0081 E-mail: info@h