

Infrared LED



L12171-0087G

Compact SMD type high output LED

The L12171-0087G is a small-size LED available in a surface mount COB package. Its size is drastically reduced compared to the previous premolded type.

Features

Applications

High output

Optical switches

- Compact, surface mount type package (1.6 × 0.8 × 0.7^t mm)
- High reliability
- Low cost
- Compatible with lead-free solder reflow

➡ Absolute maximum ratings (Ta=25 °C unless otherwise noted)

Parameter	Symbol	Condition	Rating	Unit
Reverse voltage	VR max		5	V
Forward current	IF max		80	mA
Forward current decrease rate	ΔIF	Ta > 25 °C	0.7	mA/°C
Pulse forward current	IFP max	Pulse width=10 µs Duty ratio=1%	0.5	А
Pulse forward current decrease rate	ΔIFP	Ta > 25 °C	4.6	mA/°C
Power dissipation	Pd max		150	mW
Operating temperature	Topr	No dew condensation*1	-30 to +90	°C
Storage temperature	Tstg	No dew condensation*1	-40 to +115	°C
Reflow soldering conditions	-	JEDEC J-STD-020 MSL 2a	Peak temperature 250 °C, twice	-

^{*1:} When there is a temperature difference between a product and the surrounding area in high humidity environment, dew condensation may occur on the product surface. Dew condensation on the product may cause deterioration in characteristics and reliability.

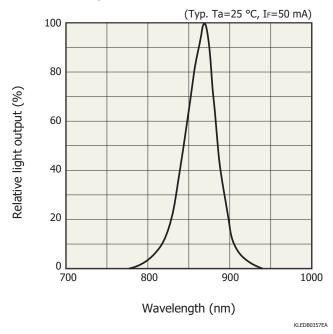
➡ Electrical and optical characteristics (Ta=25 °C)

Parameter	Symbol	Condition	Min.	Тур.	Max.	Unit
Peak emission wavelength	λр	IF=50 mA	840	870	900	nm
Spectral half width	Δλ	IF=50 mA	-	45	70	nm
Radiant flux	фе	IF=50 mA	14	18	-	mW
Forward voltage	VF	IF=50 mA	-	1.55	1.75	V
Reverse current	IR	V _R =5 V	-	-	5	μΑ
Cutoff frequency*2	fc	IF=50 mA ± 1 mAp-p	25	40	-	MHz

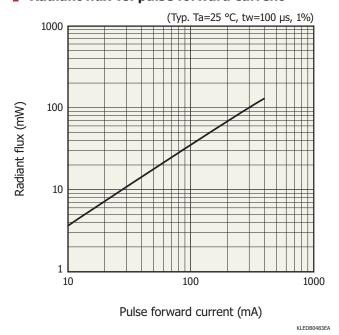
^{*2:} Frequency at which the optical output drops by 3 dB relative to the output at 100 kHz

Note: Exceeding the absolute maximum ratings even momentarily may cause a drop in product quality. Always be sure to use the product within the absolute maximum ratings.

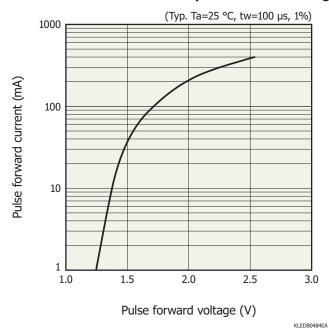
Emission spectrum



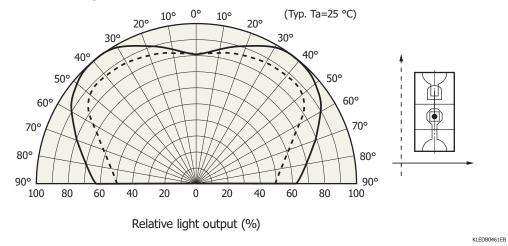
- Radiant flux vs. pulse forward current



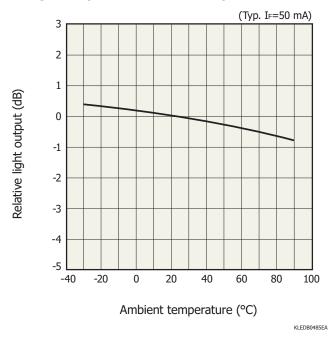
Pulse forward current vs. pulse forward voltage



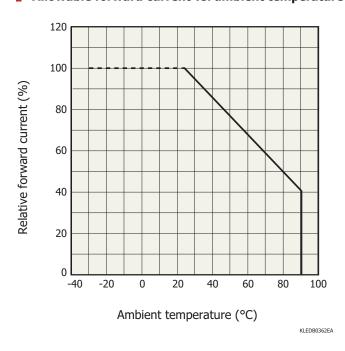
Directivity



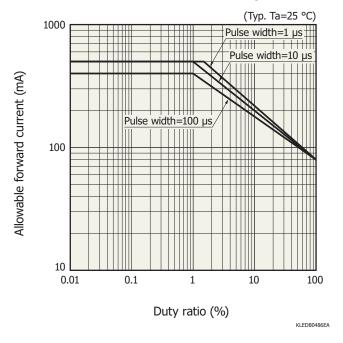
- Light output vs. ambient temperature



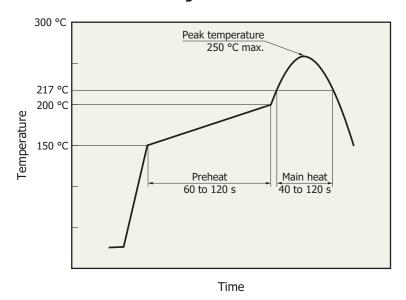
- Allowable forward current vs. ambient temperature



Allowable forward current vs. duty ratio



- Recommended soldering reflow conditions

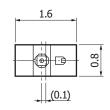


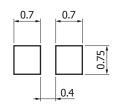
- · After unpacking, store it an environment at a temperature of 30 °C or less and a humidity of 60% or less, and perform soldering within 4 weeks.
- The effect that the product receives during reflow soldering varies depending on the circuit board and the reflow oven that are used.
- · When you set reflow soldering conditions, check that problems do not occur in the product by testing out the conditions in advance.

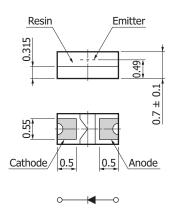
KLEDB0536EB

Dimensional outline (unit: mm)









Electrode Position accuracy with respect to package center -0.25≤X≤+0.05

-0.15≤Y≤+0.15 Tolerance unless otherwise noted: ±0.1 Standard packing type: Reel (2000 pcs/roll)

KLEDA0106EA

Related information

www.hamamatsu.com/sp/ssd/doc_en.html

- Precautions
- · Disclaimer
- · Surface mount type products
- Technical information
- · LED

Information described in this material is current as of August 2019.

Product specifications are subject to change without prior notice due to improvements or other reasons. This document has been carefully prepared and the information contained is believed to be accurate. In rare cases, however, there may be inaccuracies such as text errors. Before using these products, always contact us for the delivery specification sheet to check the latest specifications.

The product warranty is valid for one year after delivery and is limited to product repair or replacement for defects discovered and reported to us within that one year period. However, even if within the warranty period we accept absolutely no liability for any loss caused by natural disasters or improper product use. Copying or reprinting the contents described in this material in whole or in part is prohibited without our prior permission.

MAMATSU

www.hamamatsu.com

HAMAMATSU PHOTONICS K.K., Solid State Division

1126-1 Ichino-cho, Higashi-ku, Hamamatsu City, 435-8558 Japan, Telephone: (81)53-434-3311, Fax: (81)53-434-5184

LS.A.: Hamamatsu Chrotonics Transc S.A. (China) Cap. Hamamatsu. Chronics Norden AB: Torshamnsgatan 35 16440 Kista, Sweden, Telephone: (1908-231-1908) 10. Fax: (46)8-509 031 01, Famil: info@hamamatsu.se Nortonics Norden AB: Torshamnsgatan 35 16440 Kista, Sweden, Telephone: (49)8152-375-0, Fax: (49)8152-265-8, E-mail: info@hamamatsu.de France: Hamamatsu Photonics France S.A.R.L.: 19, Rue du Saule Trapu, Parc du Moulin de Massy, 91882 Massy, Cedex, France, Telephone: (49)8152-375-0, Fax: (49)8152-265-8, E-mail: info@hamamatsu.de France: Hamamatsu Photonics France S.A.R.L.: 19, Rue du Saule Trapu, Parc du Moulin de Massy, 91882 Massy, Cedex, France, Telephone: (33)1 69 53 71 00, Fax: (33)1 69 53 71 10, E-mail: info@hamamatsu.de France: Hamamatsu Photonics Norden AB: Torshamnsgatan 35 16440 Kista, Sweden, Telephone: (46)8-509 031 00, Fax: (46)8-509 031 01, E-mail: info@hamamatsu.se Italy: Hamamatsu Photonics Italia S.r.l.: Strada della Moia, 1 int. 6, 20020 Arese (Milano), Italy, Telephone: (39)02-93 58 17 33, Fax: (39)02-93 58 17 41, E-mail: info@hamamatsu.it China: Hamamatsu Photonics (China) Co., Ltd.: B1201, Jiaming Center, No.27 Dongsanhuan Beilu, Chaoyang District, 100020 Beijing, P.R.China, Telephone: (86)10-6586-6006, Fax: (86)10-6586-2866, E-mail: hpc@hamamatsu.com.cn
Taiwan: Hamamatsu Photonics Taiwan Co., Ltd.: 8F-3, No. 158, Section2, Gongdao 5th Road, East District, Hsinchu, 300, Taiwan R.O.C. Telephone: (86)3-659-0081, E-mail: info@hamamatsu.com.cn