

# InAsSb photovoltaic detector with preamp



P16702-011MN

# Infrared detector with preamp offering high sensitivity in the mid-infrared region (up to 11 µm)

It is a compact infrared detector that integrates an InAsSb photovoltaic detector (up to 11 µm) and a preamp. It is approximately 1/200 th the size of previous module products, and achieves a response speed of 100 MHz, which is twice as fast. This product is an environmentally friendly infrared detector and do not use lead, mercury, or cadmium, which are substances restricted by the RoHS directive.

#### Features

- **→** Compact (TO-5)
- → High-speed response (DC to 100 MHz)
- RoHS compliant (lead, mercury, cadmium free)

#### Applications

- Gas analysis (combined with QCL)
- **CO2 laser monitor**
- Non-invasive blood analysis

#### Structure

Parameter	Specification	Unit
Photosensitive area	$0.7 \times 0.7$	mm
Package	TO-5	-
Window material	No	-
Field of view (FOV)	97	degrees

#### - Absolute maximum ratings (Ta=25 °C)

Parameter	Symbol	Value	Unit
Supply voltage (for preamp)	Vcc	+4	V
Reverse voltage (for element)	VR	+1	٧
Operating temperature*1	Topr	-30 to +60	°C
Storage temperature*1	Tstg	-30 to +60	°C
Incident light level	Pin	1	W/mm <sup>2</sup>

<sup>\*1:</sup> No dew condensation

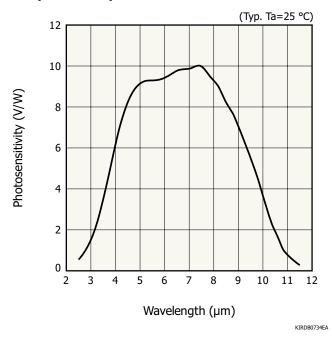
When there is a temperature difference between a product and the surrounding area in high humidity environments, dew condensation may occur on the product surface. Dew condensation on the product may cause deterioration in characteristics and reliability.

Note: Exceeding the absolute maximum ratings even momentarily may cause a drop in product quality. Always be sure to use the product within the absolute maximum ratings.

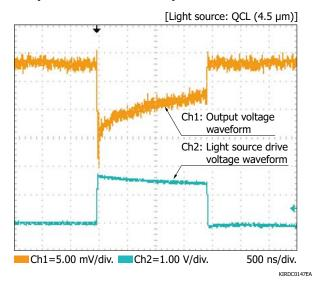
#### **!**= Electrical and optical characteristics (Typ. Ta=25 °C, Vcc=+3.3 V, 50 Ω system, unless otherwise noted)

Parameter	Symbol	Condition	Min.	Тур.	Max.	Unit
Peak sensitivity wavelength	λр		-	7.4	-	μm
Cutoff wavelength	λс		9.7	11	-	μm
Photosensitivity	S	λ=λρ	-	10	-	V/W
Reverse voltage (for element)	<b>V</b> R		-	0.7	-	V
Noise equivalent power	NEP	λ=λp, f=50 kHz	-	$8.0 \times 10^{-9}$	5.0 × 10 <sup>-8</sup>	W/Hz <sup>1/2</sup>
Frequency characteristics	FCL	-3 dB	-	DC	-	-
	Fch	-3 dB	80	100	-	MHz
Output voltage level	-		0.6	0.9	1.2	V
Maximum output voltage amplitude	Vp-p max		-	-0.5	-	V
Supply voltage (for preamp)	Vcc		3.2	3.3	3.4	V
Current consumption	Ic		20	26	35	mA

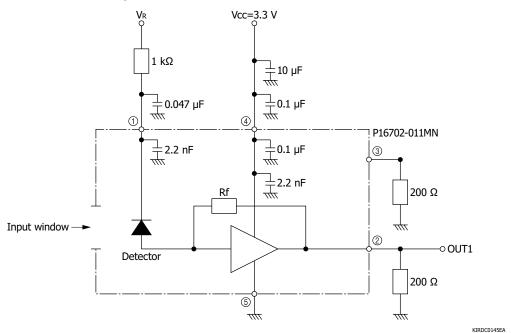
#### Spectral response



#### Output waveform example



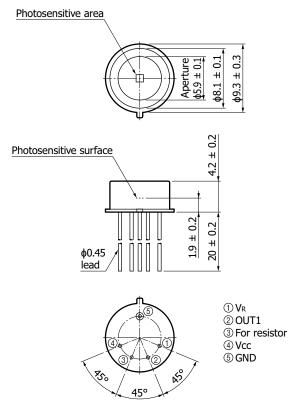
#### **-** Connection example



Note: Please connect the same resistance to the terminal 23.

Make sure to connect a bypass capacitor (0.1 to 10  $\mu F$ ) to the supply voltage 4 to prevent oscillation.

#### Dimensional outline (unit: mm)



Note: Please connect the same resistance to the terminal 23. Make sure to connect a bypass capacitor (0.1 to 10  $\mu$ F) to the supply voltage 4 to prevent oscillation.

KIRDA0289EA

#### Precautions

#### ■ Electrostatic breakdown

The P16702-011MN may be damaged or deteriorated by static electricity. Please refer to precautions of "compound opto-semiconductors (photosensors, light emitters)" for use.

#### ■ Wiring

Applying voltage or current with the wrong polarity to electronic parts such as a preamp may degrade the characteristics or destroy the elements. Please refer to the dimensional outline to do wiring correctly.

### InAsSb photovoltaic detector with preamp

P16702-011MN

#### Related information

www.hamamatsu.com/sp/ssd/doc\_en.html

- Precautions
- Disclaimer
- · Safety consideration
- · Unsealed products
- · Compound opto-semiconductors (photosensors, light emitters)
- Technical note
- · Compound semiconductor photosensors

The content of this document is current as of September 2024.

Product specifications are subject to change without prior notice due to improvements or other reasons. This document has been carefully prepared and the information contained is believed to be accurate. In rare cases, however, there may be inaccuracies such as text errors. Before using these products, always contact us for the delivery specification sheet to check the latest specifications.

The product warranty is valid for one year after delivery and is limited to product repair or replacement for defects discovered and reported to us within that one year period. However, even if within the warranty period we accept absolutely no liability for any loss caused by natural disasters or improper product use. Copying or reprinting the contents described in this material in whole or in part is prohibited without our prior permission.

# AMAMATSU

www.hamamatsu.com

HAMAMATSU PHOTONICS K.K., Solid State Division

1126-1 Ichino-cho, Chuo-ku, Hamamatsu City, 435-8558 Japan, Telephone: (81)53-434-3311, Fax: (81)53-434-5184

LOSA: HAMAMATSU CRIPORATION: 360 Footbill Road, Bridgewater, NJ 08807, U.S.A.; Relephone: (1)908-231-0960, Fax: (1)908-231-1218

Germany: HAMAMATSU CRIPORATION: 360 Footbill Road, Bridgewater, NJ 08807, U.S.A.; Telephone: (1)908-231-0960, Fax: (1)908-231-1218

Germany: HAMAMATSU PHOTONICS DEUTSCHLAND GMBH: Arzbergerstr. 10, 82211 Herrsching am Ammersee, Germany, Telephone: (49)8152-375-0, Fax: (49)8152-265-8 E-mail: info@hamamatsu.de

France: HAMAMATSU PHOTONICS FRANCE S.A.R.L.: 19 Rue du Saule Trapu, Parc du Moulin de Massy, 91882 Massy Cedex, France; Telephone: (33)1 69 53 71 00, Fax: (33)1 69 53 71 10, Fax: (31) 169 53 71 10, Fax: (37) 106 53 71 00, Fax: (37) 106 53